

WORLD ENERGY OUTLOOK

World Energy Outlook 2011

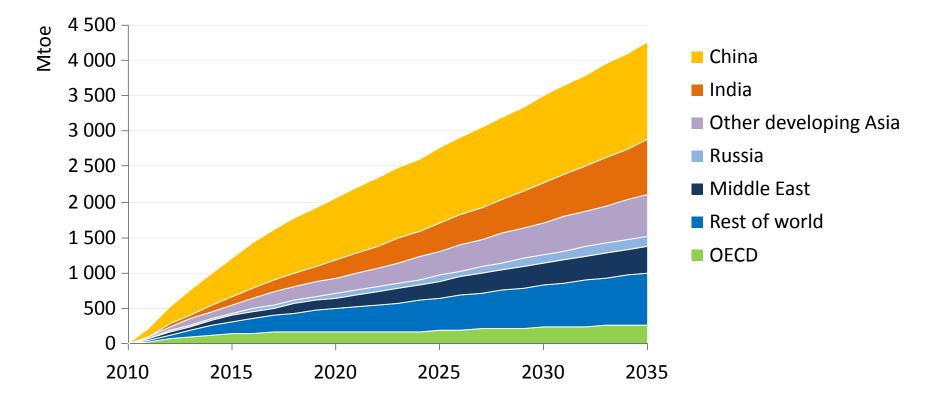
Presentation to the press London, 9 November 2011

- Economic concerns have diverted attention from energy policy and limited the means of intervention
- Post-Fukushima, nuclear is facing uncertainty
- MENA turmoil raised questions about region's investment plans
- Some key trends are pointing in worrying directions:
 - CO₂ emissions rebounded to a record high
 - > energy efficiency of global economy worsened for 2nd straight year
 - spending on oil imports is near record highs

Emerging economies continue to drive global energy demand

WORLD 2 ENERGY OUTLOOK 1

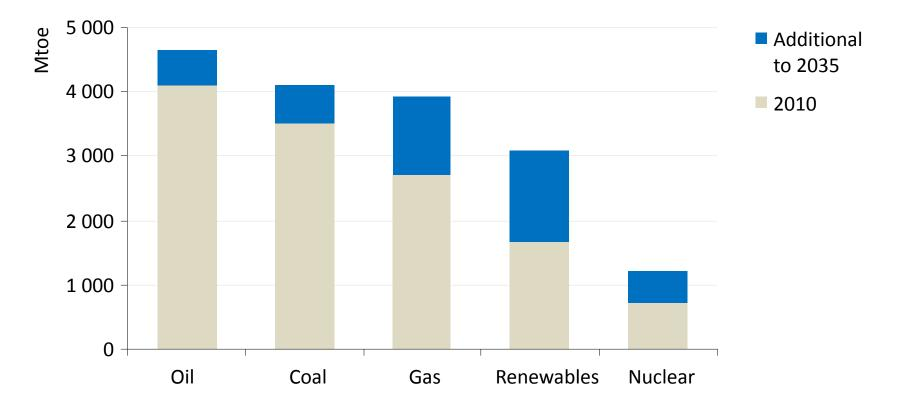
Growth in primary energy demand in the New Policies Scenario



Global energy demand increases by one-third from 2010 to 2035, with China & India accounting for 50% of the growth

Natural gas & renewables become increasingly important

World primary energy demand

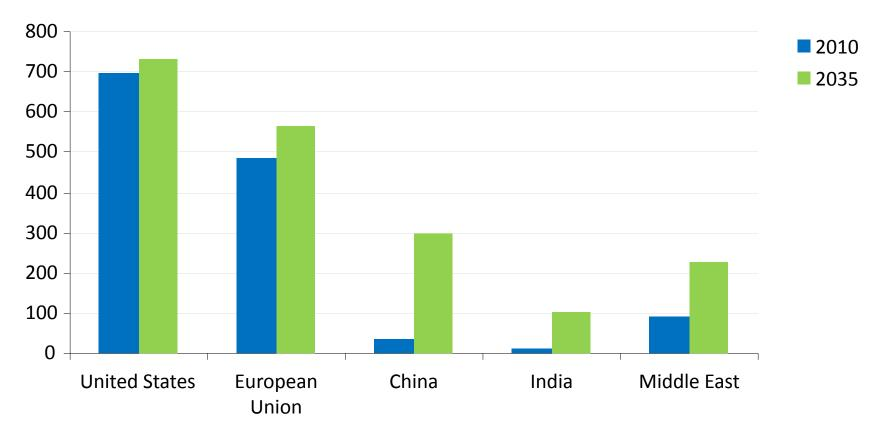


Renewables & natural gas collectively meet almost two-thirds of incremental energy demand in 2010-2035

Oil demand is driven higher by soaring car ownership

WORLD 2 ENERGY 1 OUTLOOK 1

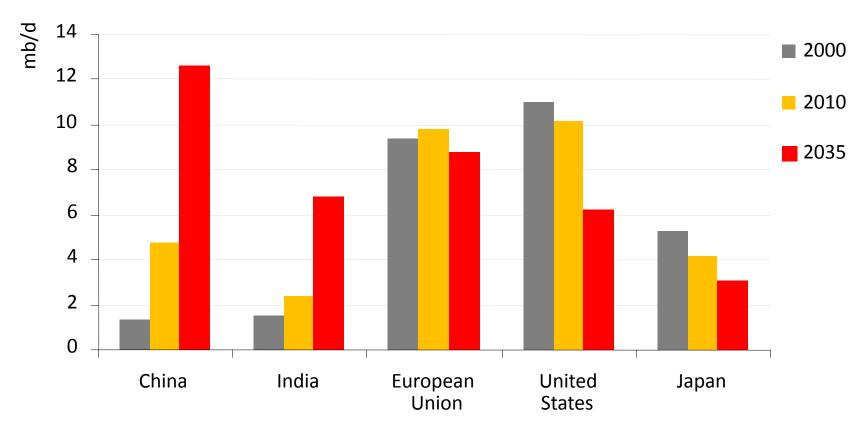
Vehicles per 1000 people in selected markets



The passenger vehicle fleet doubles to 1.7 billion in 2035; most cars are sold outside the OECD by 2020, making non-OECD policies key to global oil demand

Changing oil import needs are set to shift concerns about oil security

Net imports of oil



US oil imports drop due to rising domestic output & improved transport efficiency: EU imports overtake those of the US around 2015; China becomes the largest importer around 2020

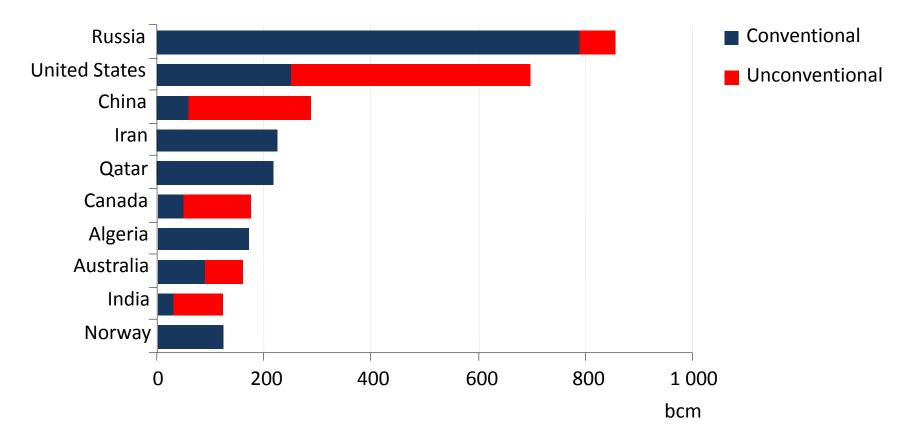
WORLD 2 ENERGY 1 OUTLOOK 1

- MENA is set to supply the bulk of the growth in oil output to 2035, requiring investment of over \$100 billion/annum
- 'Deferred Investment Case' looks at near-term investment falling short by one-third
 - > possible drivers include new spending priorities, higher perceived risks, etc
- MENA output falls 3.4 mb/d by 2015 and 6.2 mb/d by 2020
- Consumers face a near-term rise in oil prices to \$150/barrel
- MENA earns more initially, but then less as market share is lost

Golden prospects for natural gas

WORLD 2 ENERGY OUTLOOK 1

Largest natural gas producers in 2035

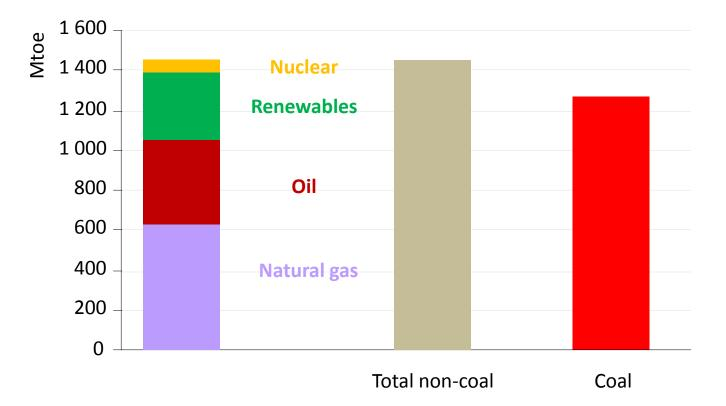


Unconventional natural gas supplies 40% of the 1.7 tcm increase in global supply, but best practices are essential to successfully address environmental challenges

Coal won the energy race in the first decade of the 21st century

WORLD 2 ENERGY 1 OUTLOOK 1

Growth in global energy demand, 2000-2010

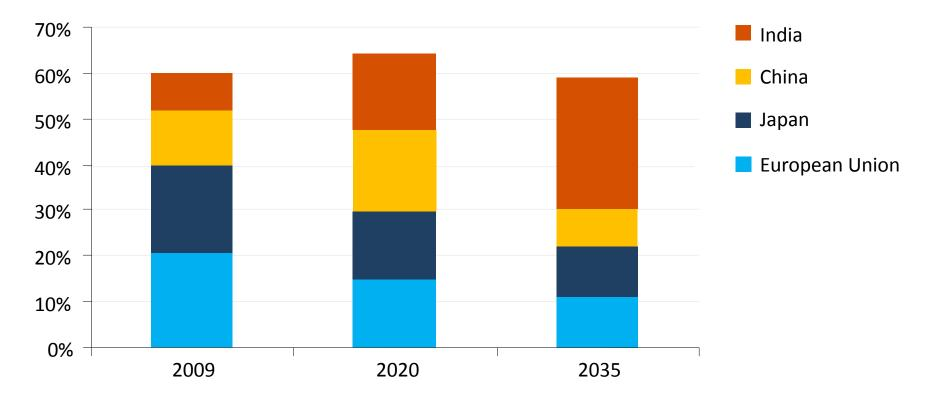


Coal accounted for nearly half of the increase in global energy use over the past decade, with the bulk of the growth coming from the power sector in emerging economies

Asia: the arena of future coal trade

WORLD 2 ENERGY 1 OUTLOOK 1

Share of global hard coal trade



International coal markets & prices become increasingly sensitive to developments in Asia; India surpasses China as the biggest coal importer soon after 2020

Second thoughts on nuclear would have far-reaching consequences

WORLD 2 ENERGY 1 OUTLOOK 1

"Low Nuclear Case" examines impact of nuclear component of future energy supply being cut in half

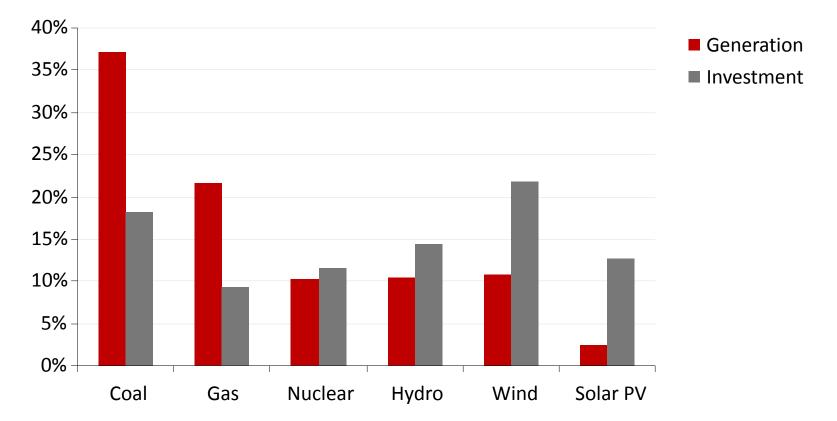
- Gives a boost to renewables, but increases import bills, reduces diversity & makes it harder to combat climate change
- By 2035, compared with the New Policies Scenario:
 - coal demand increases by twice Australia's steam coal exports
 - > natural gas demand increases by two-thirds Russia's natural gas net exports
 - power- sector CO₂ emissions increase by 6.2%

Biggest implications are for countries with limited energy resources that planned to rely on nuclear power

Power investment focuses on low-carbon technologies

WORLD 2 ENERGY 1 OUTLOOK 1

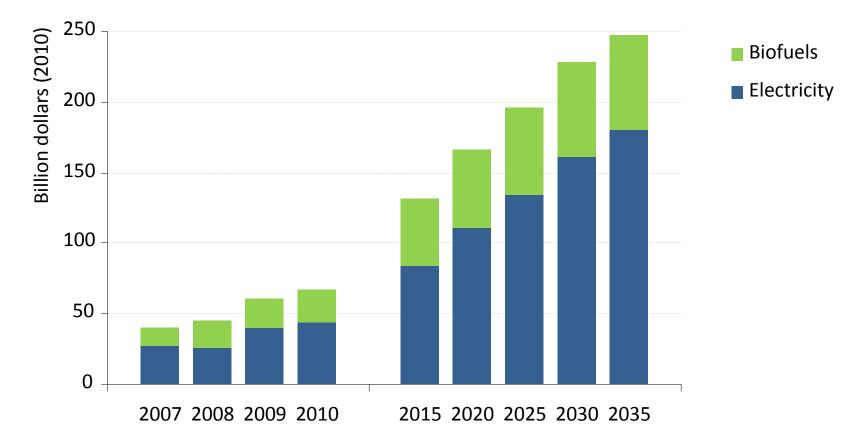
Share of new power generation and investment, 2011-2035



Renewables are often capital-intensive, representing 60% of investment for 30% of additional generation, but bring environmental benefits & have minimal fuel costs

The overall value of subsidies to renewables is set to rise

WORLD 2 ENERGY 1 OUTLOOK 1

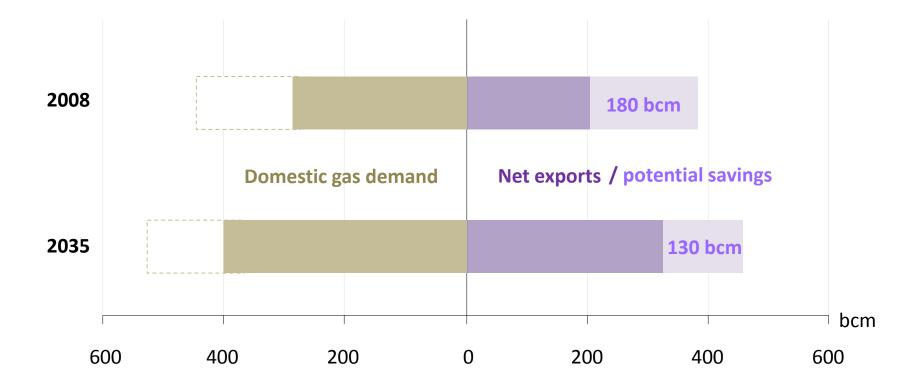


Renewable subsidies of \$66 billion in 2010 (compared with \$409 billion for fossil fuels), need to climb to \$250 billion in 2035 as rising deployment outweighs improved competitiveness

Realising Russia's potential for energy savings would have a big impact

WORLD 2 ENERGY 1 OUTLOOK 1

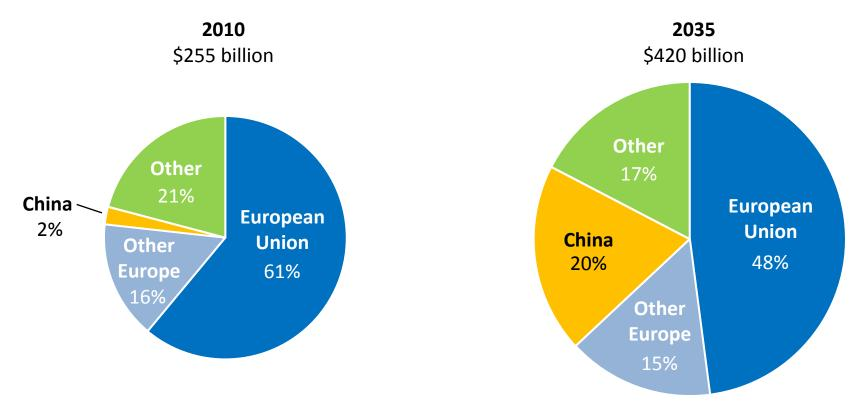
Natural gas savings from raising efficiency (to comparable OECD levels)



Russia's total energy savings potential is close to the primary energy used in a year by the UK; new efficiency policies bring results, but the savings potential remains large even in 2035 Russia remains a cornerstone of the global energy economy

WORLD 2 ENERGY 1 OUTLOOK 1

Russian revenue from fossil fuel exports



An increasing share of Russian exports go eastwards to Asia, providing Russia with diversity of markets and revenues

Energy is at the heart of the climate challenge

WORLD 2 ENERGY 1 OUTLOOK 1

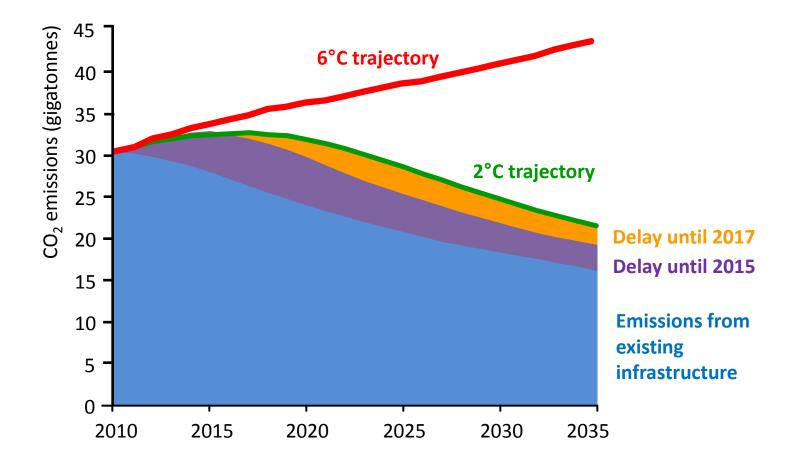
500 Gigatonnes 2010-2035 1900-2009 400 300 200 100 0 **United States** China European India Japan Union

Cumulative energy-related CO₂ emissions in selected regions

By 2035, cumulative CO₂ emissions from today exceed three-quarters of the total since 1900, and China's per-capita emissions match the OECD average

The door to 2°C is closing, but will we be "locked-in" ?

WORLD 2 ENERGY 1 OUTLOOK 1



Without further action, <u>by 2017</u> all CO₂ emissions permitted in the 450 Scenario will be "locked-in" by existing power plants, factories, buildings, etc

If we don't change direction soon, we'll end up where we're heading WORLD 2 ENERGY 1 OUTLOOK 1

- In a world full of uncertainty, one thing is sure: rising incomes & population will push energy needs higher
- Oil supply diversity is diminishing, while new options are opening up for natural gas
- Coal the "forgotten fuel" has underpinned growth, but its future will be shaped by uptake of efficient power plants & CCS
- Power sector investment will become increasingly capital intensive with the rising share of renewables
- The world needs Russian energy, while Russia needs to use less
- Despite steps in the right direction, the door to 2°C is closing